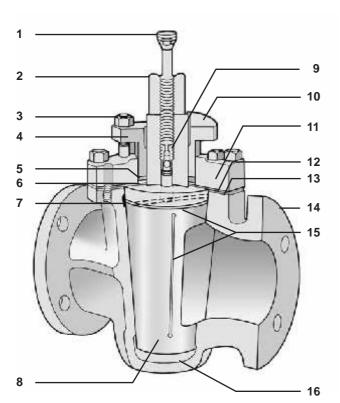
## **Standard Construction**

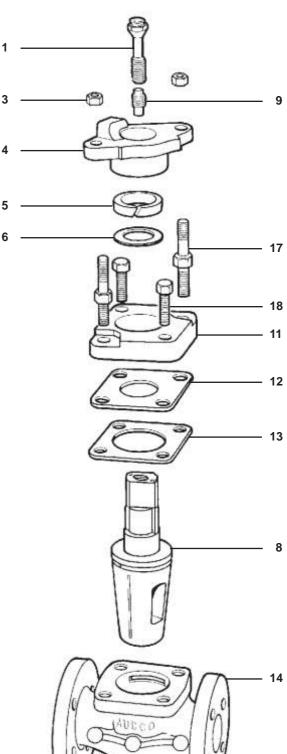
## **ATOZ** Standard Type Valve

The MMKE Standard type valve has its integral operating shank at the large end of the taper plug. The plug is seated by means of forces applied through the gland packing housed in the cover which also seals the shank against leakage.

To prevent damage to the packing where it would otherwise rub on the top of the plug, it bears on a metal shim which is clamped between the body and the cover. This reduces friction between the plug and the packing and also acts as a separate and very effective seal against leakage of the line fluid into the packing space.



Sealant Injector \* 10 Stop Indicator 11 Cover 2 Gland Nuts **12** Shim 3 Gland 13 Gasket Gland Packing 14 Body Packing Ring 15 Sealant Grooves 6 Sealant Duct 16 Sealant Chamber 7 8 Plug 17 Gland Studs Check Valve 18 Cover Bolts



<sup>\*</sup> Sealant Screw (up to 40mm)

CLASS 150 / MW-11



## PLUG VALVE ENTERPRISES (FLANGE END)

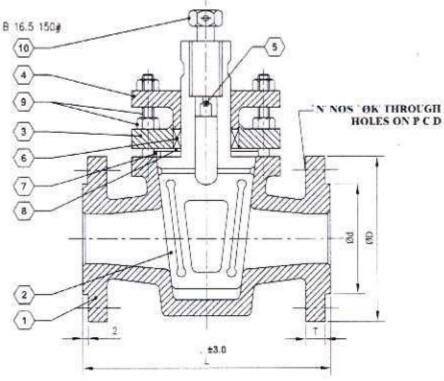
PAGE NO.

2

TECHNICAL DATA TESTING STD. BS 5146

END CONNECTIONS: FLANGED AS PER ANSI B 16.5 150#

FACE TO FACE AS PER ANSI B16.10



		C	LASS -	150			
SIZE	L	ØD	Ød	PCD	T	N	K
15	121	95	35	60	11.1	4	14
20	121	102	43	70	12.7	4	14
25	141	108	51	79	11	4	16
40	165	127	73	98	14	4	16
50	178	152	92	121	16	4	19
65	190	178	105	140	17	4	19
80	203	191	127	152	19	4	19
100	229	229	157	191	24	8	19
150	267	279	216	241	25	8	22
200	292	342	270	298.4	28.5	8	22
250	330	406	324	362	30	12	25

	P-19	17	LODGE AL		
411	11110	$a \succ v$	UNIC IN	ARE	IN MM
	- C-1111	The Land	401014	7.31.3.1	LIA IAILAI

No.	PART NAME	MATERIAL	QTY
	BODY	CL/CS/CF8/CF8M	G1
2	PLUG	C.I / CS / CF8 / CF8 M	01
3	COVER	CJ / CS / CF8 / CF8 M	01
4	GLAND	CI/CS/CF8/CF8M	01
5	NON RETURN VALVE	M.S. / S.S.	01
Ē	GLAND PAICKING	GRAPHITED ASBESTOS	01
7	BODY GASKET	CAF/PTFE	01
8	DIAPHRAGM	M.S / S.S. 304 / S.S. 316	01

	MV	V - 11		TABLE "	F"	
SIZE	L	ØD	PCD	T	N	K
15	121	95	67	9.50	4	14
20	121	102	73	9.50	4	14
25	140	121	87	9.50	4	18
32	153	133	98	12.70	4	18
40	165	140	105	12.70	4	18
50	203	165	127	15.90	4	18
65	222	184	146	15.90	8	18
80	241	203	165	15.90	8	18
100	305	229	190	19	8	18
125	356	280	235	22.20	8	22
150	394	305	260	22.20	12	22

ALL DIMENSION ARE IN MM

CLASS	HYD. TEST PRESSURE		
	BODY	SEAT	
150	22 Kg / Cm <sup>2</sup>	16 Kg / Cm3	

	SUI	TABLE	FOR	
STEAM	WATER	OIL	AIR	GAS
•	•		•	

## MERIDIAN EXPORTS